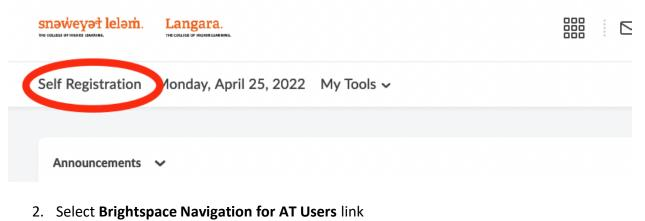
Self-Register for Brightspace Navigation for Assistive Technology Users Course

1. Login to Brightspace and select Self Registration link



	snəweyət leləm. THI COLLEGA OF HICHEEL IBALISHIG.	Langara.		Þ	Â	BS Brightspace:
--	--	----------	--	---	---	-----------------

Self Registration Monday, April 25, 2022 My Tools V

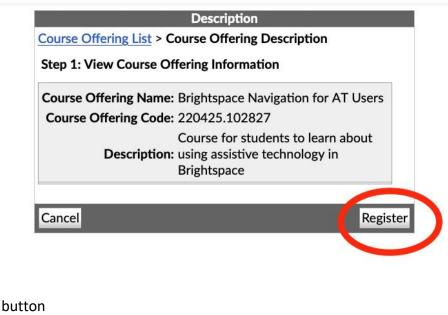
Course Offering Code +	Course Offering Name	<u>Course</u> Offering <u>Cost</u>	Enrolment <u>Status</u>	
180621.105152	LSSC - Employee Preview		Not Enrolled	
190124.121657	LSSC - CS - Employee Preview		Not Enrolled	
191104.194827	Sexual Violence Awareness and Prevention		Not Enrolled	
20210727.140927	PHYS Physics Diagnostic Test		Not Enrolled	
210105.285927	PCI Compliance Training - 2021/22		Not Enrolled	
210622.125354	Langara: Student Wellness Experience		Not Enrolled	
210707.105252	Biosafety Training		Not Enrolled	
220323.183427	LSSC-1000 - Langara Student Success Course Summer 2022		Not Enrolled	
220325.102327	CHEM-0000 - Chemistry Diagnostic Test (CDT)		Not Enrolled	
220425.102827	Brightspace Navigation for AT Users		Not Enrolled	
300917.142923	Copyright for Instructors		Not Enrolled	

3. Select the **Register** button

snaweyat lelam. La

Langara.

Self Registration Monday, April 25, 2022 My Tools ~

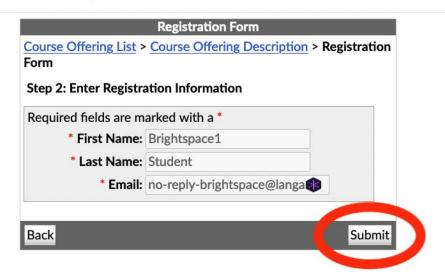


4. Select the Submit button

snəweyət leləm.

Langara.

Self Registration Monday, April 25, 2022 My Tools ~

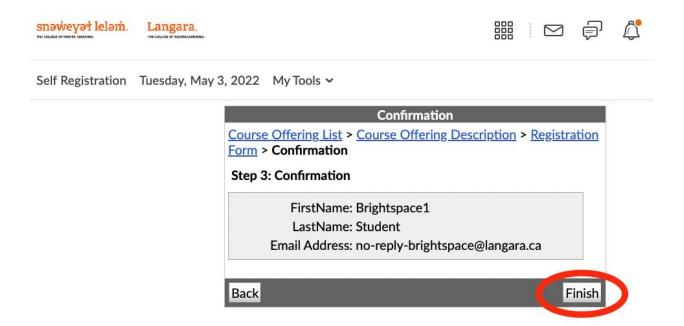


Ę)

 \simeq

Â

5. Select the Finish button



The course will now appear on your Brightspace home page and the course selection menu.