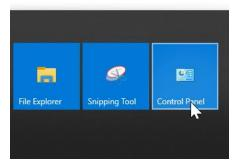
Update Kaltura Capture to New Version (Windows)

Langara College has recently migrated to Kaltura Cloud.

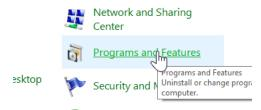
If you use Kaltura Capture, there are a few steps you'll need to take to make sure that Capture continues to work after the migration.

To start with a clean slate, you'll need to uninstall the old version of Kaltura Capture and then reinstall the new version. Don't worry; all your saved videos will remain on your hard drive.

1. In Windows, go to Control Panel. You can either choose this from your Start menu or search for it.



2. Click Programs and Features.



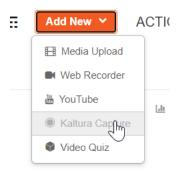
3. Click on Kaltura Capture, and then Uninstall. Follow the prompts to uninstall the program.

Uninstall or change a program

Uniostall Change Repair Organize 🔻 Uninstall this program. Name Publisher Igor Pavlov 15.00 (x64 edition) 🚨 Adobe Acrobat Reader DC Adobe Systems Inc Adobe Creative Cloud Adobe Systems Inc Adobe Genuine Service Adobe Inc. Audacity 3.1.3 **Audacity Team** 😻 Bonjour Apple Inc. Citrix Workspace 2106 Citrix Systems, Inc. ➡ Dropbox Dropbox, Inc. GlobalProtect Palo Alto Networks 💿 Google Chrome Google LLC Greenshot 1,2,10,6 Greenshot △ Java 8 Update 311 Oracle Corporation 📤 Java 8 Update 311 (64-bit) Oracle Corporation 🗹 🞑 Kaltura Capture Kaltura Levelator Logi Tune Logitech **■ MDOP MBAM** Microsoft Corporat

To uninstall a program, select it from the list and then click Uninstall, Chan-

4. Now, go to your My Media and click Add New > Kaltura Capture.



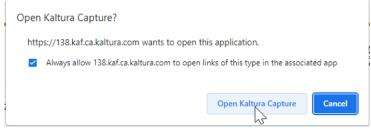
5. You'll see a screen prompting you to choose a download link. Choose the link for your operating system: Windows or Mac.



6. When the download completes, click on the downloaded file. Follow the prompts to install Kaltura Capture.



7. When the installation is complete, return to My Media and choose Add New > Kaltura Capture. You may see a pop-up in your browser asking if you'd like to launch Kaltura Capture. Click Yes or OK to launch. The button might also say "Open Kaltura Capture."



8. Next time, you can launch Capture from the Add New menu, or from your desktop.