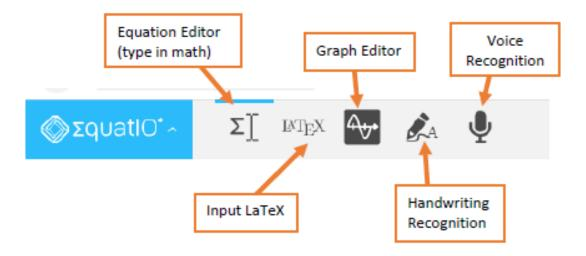
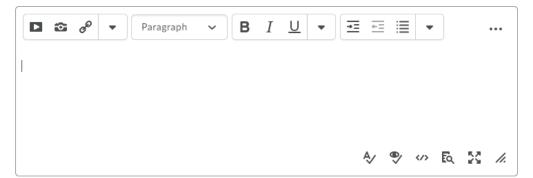
## Using Equatio in Brightspace-Students

## Equatio Button Layout

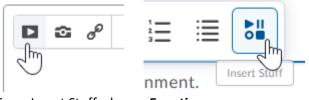


## Answering a Quiz Question with Equatio


1. If instructors want you to respond to a question with an equation, you can use Equatio in any question type that allows you to use the **HTML Editor** 



- 2. In the Quiz question, click into the text entry box
- 3. Click Insert Stuff



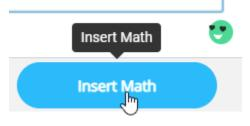
4. From Insert Stuff, choose Equatio



5. In Equatio, type your math, use the handwriting recognition feature to write it, or use the graph editor to create a graph

	\$. ♥ ∎ …		
x - 2 = 4			
S Using Keyboa	rd Shortcuts In EquatIO		

6. Once your math looks correct, click Insert Math



7. Click Insert once more to insert the math into your question

Insert Stuff			
Equatio Properties			
Refresh Preview			
x - 2 = 4			
Insert	Back	Cancel	

8. You will now see the math in your Quiz question

## Submitting an Assignment with Equatio

Using Equatio, you can type a math Assignment directly into your Assignment folder's **Text Submission** box.

- 1. In Assignments, click on your Assignment Folder
- 2. Click into the Text Submission box
  - Submit

Text submission

Text Submission

Paragraph	~	в	1	<u>U</u>
	Falagiapii	raiagiapii	Paragraph V B	Paragraph ~ <b>B</b> I

3. Click the Insert Stuff button



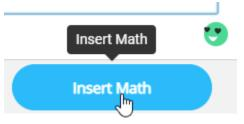
4. From Insert Stuff, choose Equatio

Equatio ſm

5. In Equatio, type your math, use the handwriting recognition feature to write it, or use the graph editor to create a graph

uatio Math T è. ♡ î …	
x-2 = 4	
Using Keyboard Shortcuts In EquatIO	
	Insert Math

6. Once your math looks correct, click Insert Math



7. Click Insert once more to insert the math into your question

Insert Stuff			
Equatio Properties			
Refresh Previe	2W		
x - 2 = 4			
Insert	Back	Cancel	

- 8. You will now see the math in your Assignment folder's Text Submission field
- 9. Type any other text you want to add, and click **Submit** to submit your Assignment